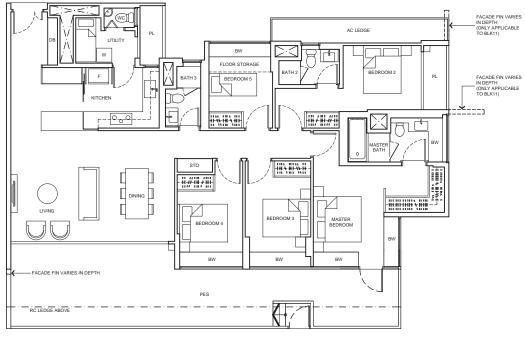
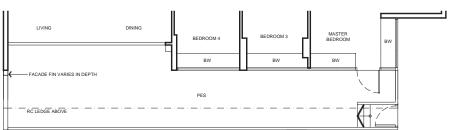
5-Bedroom

TYPE E1 (P) 199 sq m / 2,142 sq ft BLK11 - #01-06

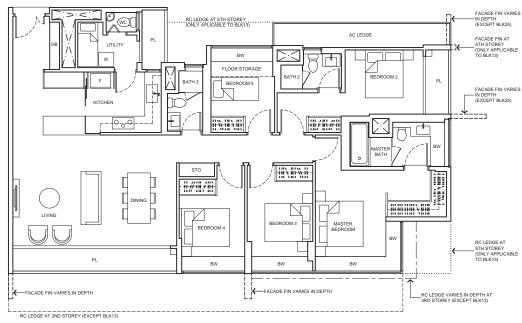


TYPE E1 (P)-1 199 sq m / 2,142 sq ft BLK25 - #01-46

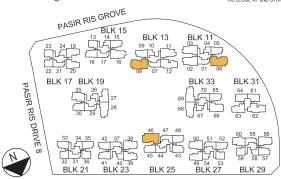


TYPE E1

162 sq m / 1,744 sq ft BLK11 - #02-06 to #13-06 BLK13 - #05-08* to #12-08* BLK25 - #02-46 to #12-46



*mirror image unit



KEYPLAN NOT TO SCALE PASIR RIS DRIVE 1

0 1 2 3 4 5 6 8 10m

Area includes air-con (AC) ledge, planter (PL), bay window (BW), private enclosed space (PES), open roof terrace and void area where applicable. Some units are mirror images of the apartment plans shown in the brochure. Please refer to the key plan for orientation. The plans are subjected to change as may be approved by relevant authorities. All floor plans are approximate measurements only and are subjected to government resurvey.

CDL-0011-FloorplanBrochure-S3.indd 24 5:41 PM